



Intervene. Adapt. Comfort. Lead. With all the configurations needed for maximum response. Pierce® rescues ensure the most capable help is always on the way.





A toolbox that stops sooner, rides smoother, and sees the future.

Make space for everything in a package that brings confidence to all who ride inside. With best-in-class features like TAK-4® independent front suspension and Command Zone™ prognostics, rescue departments can count on the safest, most comfortable transport with unquestionable service. Incident after incident. Year after year.

Explore single-source, bumper-to-bumper rescue configurations:

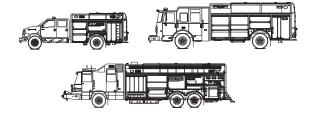
Non-walk-in. Walk-in. Combination. PUC[™]. ENCORE[®].





inch of storage space in the lower body and atop the roof. Nothing goes to waste. Plus, you get maximum support through our exclusive underslung body support system.

- Maximum custom storage for any major rescue system
- Exterior compartment weight evenly distributed to frame
- Custom fabricated shelves & trays









NON-WALK-IN SPECS

Pierce.

Arrow XT,™ Dash® CF, Enforcer,™ Impel[®], Quantum[®], Velocity[®]

14' single axle to 26' tandem axle

90" to 106"

96" with 28" deep side compartments or 100" with 30" deep side compartments

Roll or traditional hinged style

Double wall hatch construction with diamond plate walking

surfaces

Traditional side ladder, built-in stair, or center walkway pulldown stair

Full front & rear underslung frame-mounted support platforms

Structural tube framing & formed sheet metal

body panels throughout

Compartment Storage

Pierce® designed extruded pullout adjustable trays, slideout tilt trays, tool boards, & custom equipment

storage racks

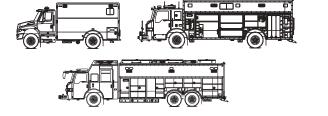
304L stainless steel **Body Warranty** 15-yr structural





Whether you need space for rehabilitation, personnel transport, or incident command, Pierce® walk-in heavy-duty rescues are customized for any level of response. Interiors are configured around specific needs to maximize storage and user capabilities.

- Capacity to integrate complex A/V, network, & radio systems
- Air tool systems, breathing air systems with compressors, hydraulic rescue tool systems, & winching capabilities
- Crew seating with storage









Storage Various storage compartment cabinet configurations, seating

options, & galley equipment

Compartment Storage Pierce® designed extruded

pullout adjustable trays, slideout tilt trays, tool boards, & custom equipment

storage racks

Material Aluminum & 304L stainless steel


ody Warranty 15-yr structural

COMBINATION RESCUES



duty rescues feature dedicated walk-in and non-walk-in spaces to customize the way you transport, respond, store, and more.

- Numerous seating & operations configurations
- Various interior & compartment storage options
- Tell us how you want it to work Pierce engineers handle the rest









COMBINATION SPECS

Pierce.

Arrow XT,[™] Dash® CF, Enforcer,[™] Impel®, Quantum®, Velocity® **Custom Chassis**

Body Lengths 14' single axle to 26' tandem axle

Body Heights 97" to 106"

Body Widths 96" with 28" deep side compartments or 100" with

30" deep side compartments

Roll or traditional hinged style **Roof Construction**

Double wall hatch construction with diamond plate walking surfaces

Traditional side ladder, built-in stair, or center walkway pulldown stair

Full front & rear underslung frame-mounted support platforms **Body Support**

Body Construction

Structural tube framing & formed sheet metal body panels throughout

Interior Storage Various storage compartment cabinet configurations, seating

options, & galley equipment

Pierce® designed extruded pullout adjustable trays, slideout Compartment Storage

tilt trays, tool boards, & custom equipment storage racks

Aluminum & 304L stainless steel


15-yr structural **Body Warranty**





PUC™ heavy-duty rescues minimize space used for fire suppression to maximize storage options – while still delivering 1,500 gpm with a single-stage pump.

- Complete pumper capabilities & 10,000 lb of gear
- Simplified 2-step pump operations & unmatched service access
- Easier to use, service, & maneuver









PUC SPECS

Pierce.

Arrow XT, $^{\mathbb{N}}$ Dash $^{\mathbb{G}}$ CF, Enforcer, $^{\mathbb{N}}$ Impel, Quantum, Velocity **Custom Chassis**

19' single axle to 26' tandem axle **Body Lengths**

Body Heights 90" to 106"

Body Widths 100" with 28" deep side compartments

Roll or traditional hinged style Doors

Double wall hatch construction **Roof Construction**

with diamond plate walking surfaces

Traditional side ladder, built-in stair, or center walkway pulldown stair

Full front & rear underslung frame-mounted support platforms **Body Support**

Body Construction Structural tube framing

& formed sheet metal body panels throughout

Pierce® PUC, 1,500 gpm Pump single stage pump

Tank Capacities Up to 700 gallons

Equipment Storage

Full NFPA engine complement of equipment & up to 10,000 lb of additional storage capacity

Pierce designed extruded pullout

equipment storage racks

adjustable trays, slideout tilt trays, tool boards, & custom

Aluminum & 304L stainless steel **Body Material**

Body Warranty 15-yr structural

Compartment Storage

for your department and get the rescue that handles

Available with forward crew area or rear command module

• Mission driven design for optimal end user performance

your equipment in the most efficient way possible.

• Wide range of interior & compartment options



Compartment Storage

Body Warranty

Pierce designed extruded pullout

adjustable trays, slideout tilt trays, tool boards, & custom equipment storage racks

Aluminum & 304L stainless steel

10-yr structural

APPLICATIONS



DIVE RESCUE

Custom dive units deliver efficient, easy-to-access storage for critical equipment while maximizing space for personnel with bulky gear. Storage capacity and configuration flexibility are optimal to meet the demands of this specialized unit.



HAZMAT RESPONSE

Designed for intervention of hazardous materials.

Often feature a command center with vast storage for specialized suits, over-pack drums, and decontamination equipment. Can include computer and weather gear, radio/video monitoring, and small labs for analyzing material.



URBAN SEARCH & RESCUE

Specially designed for mitigating natural and man-made disasters. Equipment spans the spectrum in rescue and recovery, with air and hydraulic tools, winches and lifting tripods, shoring materials, and cutting equipment.



AIR & LIGHT SUPPORT

Increase fire scene capabilities with extensive mobile breathing air and light support. Get a variety of bottle fill configurations supplied by bulk storage or endless breathing air supply through mobile compressor units. Light up the scene with fixed or articulating lights in both 120V and 12V light head configurations.



EOD RESPONSE

Manage the scene and the threat of explosives. Units may include bomb retrieval robots, detonation devices, special storage, tools, and ramps. Can feature command centers with radio/video equipment plus room for personnel.



HEAVY-DUTY RESCUE

Mobile equipment storage center designed to carry any and all types of tools: extrication devices, ladders, backboards, breathing air bottles, medical equipment, salvage, and overhaul equipment.



INCIDENT COMMAND

Command-style units used to manage, organize, and monitor incidents for long durations. Include radio/video equipment, as well as room for personnel, food storage, and conference rooms. Police, fire departments, and government agencies often rely on this vehicle type.



TACTICAL RESPONSE

Designed to operate in a support function. May provide fireground support (personnel, salvage and overhaul equipment, additional SCBA bottles, etc.); rescue support (hydraulic or air tools, air bags, winches, etc.); and/or other specialized support (dive or ice rescue, emergency medical rescue, or below-grade rescue).

www.piercemfg.com



Pierce Manufacturing Inc., An Oshkosh Corporation Company P.O. Box 2017, Appleton WI 54912-2017 USA

Specifications, descriptions, and illustrative material in this literature are as accurate as known at the time of publication, but are subject to change without notice. Illustrations may include optional equipment and accessories and may not include all standard equipment. All measurements are nominal values.

© Pierce Manufacturing Inc., Pierce, the Pierce logo, Dash, ENCORE, Impel, Quantum, and Velocity are registered trademarks and Arrow XT, Command Zone, Impel, and PUC are trademarks of Pierce Manufacturing Inc., Appleton, WI. TAK-4 is a registered trademark of Oshkosh Defense, LLC, Oshkosh, WI. Printed in USA.

All other trademarks are the property of their respective owners.